Verb Tense Review 1 – The Simple Tenses

Table of Contents

- 2 Grammar Notes
 The 6 Simple Tenses & Their Time Markers
- 5 Exercise 1
 The Simple Present, Past & Future
- 5 Exercise 2
 The Simple Present, Past & Future
- 6 Exercise 3
 The Simple Present, Past & Future
- 7 Exercise 4
 The Simple Past & the Simple Future
- 7 Exercise 5
 The Simple Past & the Simple Future
- 8 Exercise 6
 The Simple Present & the Present Progressive

- 9 Exercise 7
 The Simple Past & the Past Progressive
- 10 Exercise 8
 The Simple Future & the Future Progressive
- 11 Exercise 9
 All Tenses
- 12 Exercise 10 All Tenses
- 12 Exercise 11 All Tenses
- 13 Exercise 12 Quiz
- 14 Answer Key

Grammar Notes

THE 6 SIMPLE TENSES & THEIR TIME MARKERS

Tense	Simple Present	Present Progressive
Diagram	-× × × × × × × × ×	*
Form	Base Verb (+ -s for third person singular)	Be + -ing Verb
Function	A repeated action	A continuing present action
Time Markers	 adverbs of frequency (always, usually, sometimes, never, etc.) every once, twice, three times, etc. 	 now right now at the moment at this time presently
Example	l always eat breakfast.	I'm doing my homework now.

Tense	Simple Past	Past Progressive	
Diagram	X	*.*	×
Form	REGULAR VERBS: Verb + -ed IRREGULAR VERBS: Various changes	Was / Were + -ing Verb	
Function	A defined past action (we know when the action occurred)	A long past action interrupted by a short past action	Two long past actions occurring at the same time
Time Markers	yesterdaythe day before yesterdaylast	• when	when while
Example	I went to the gym last week.	I was studying when the phone rang.	I was daydreaming while you were talking.

Grammar Notes cont.

Tense	Simple Future	Future Progressive
Diagram	X	————
Form	 Will + Base Verb Be Going To + Base Verb Be + -ing Verb 	Will + Be + -ing Verb
Function	A future action	A long future action interrupted by a short future action
Time Markers	tomorrowthe day after tomorrowfrom nownextwhen	• when
Example	I will call you tomorrow night.I am going to call you tomorrow night.I'm calling you tomorrow night.	I will be sleeping when the girls get home.

Note #1

INDICATING TIME

There are other ways to indicate time in an English sentence besides using time markers.

Context

One way is to notice the **context**. For example, if someone is talking about last weekend, then all of the verbs will probably be in the simple past tense even though "last weekend" may only be mentioned in one sentence.

I went to a great party last weekend.
 We ate lots of delicious food and danced until dawn.

Other Verbs

Another way is to notice the **other verbs** in the sentence. For example, if a verb is in the simple past tense, then the other verb is almost always in the past as well, even if no time markers are used.

• They **asked** for directions, but they still **got** lost.

Grammar Practice Worksheets

Grammar Notes cont.

Note #2

FUTURE VERBS

For the simple future and the future progressive tenses, remember the rule "No two wills." We can never use will, be going to, be + -ing verb, or will + be + -ing verb twice in a sentence. The rule is to use the future tense in the independent clause, and the simple present in the dependent clause. Remember that even though the simple present is used, the whole sentence still has a future meaning!

- I will graduate when I finish my exams.
- When I finish my exams, I will graduate.

Note #3

NON-ACTION VERBS

Note that the present progressive tense is almost never used with non-action verbs. In English, the simple present is used with non-action verbs even when a present progressive time marker appears in the sentence. Non-action verbs include *be*, *have*, *feelings*, *thinking verbs*, and *the five senses*.

- ✓ She is hungry now.
- X She is being hungry now.
- ✓ He likes horror movies nowadays.
- **X** He **is liking** horror movies nowadays.

THE SIMPLE PRESENT, PAST & FUTURE

Choose a word from the box, and use it to form the simple present, simple past, or simple future tense.

1.	My dog	jumped	into the bathtub with me yesterday.
2.	The choir		at the concert tomorrow night.
3.	She always		on the track behind the school.
4.	They		for their honeymoon tomorrow night.
5.	Не		beside me every day in class.
6.	Last night I		to my boyfriend for hours.

Word List:

~qurup~

- leave
- sing
- run
- talk

:....:

sit

Exercise 2

THE SIMPLE PRESENT, PAST & FUTURE

Choose a word from the box, and use it to form the simple present, simple past, or simple future tense. Use negative forms.

1.	They probably <u>won't go</u> to the meeting tonight.
2.	John usually for his math tests.
3.	The car swerved and the tree.
4.	The restaurant owner gets mad when his employees their hands.
5.	We the game, but we had a great time.
6.	She her homework tomorrow.

Word List:

- wash
- hit
- finish
- -ge~
- study

1.....

• win

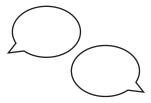
THE SIMPLE PRESENT, PAST & FUTURE

Use the words in parentheses to form the simple present, simple past, or simple future tense.

1.	I <u>bought</u> a new dress last week. (buy)
2.	My sister breakfast every day. (eat)
3.	Our teacher this year never satisfied with our work. (be)
4.	The pilot at the airport until after 9:00 tomorrow night. (arrive, not)
5.	I to your party if you really want me to. (come)
6.	She happy when she heard the bad news. (be, not)
7.	you me the day after tomorrow? (call)
8.	He shopping very often. He prefers to buy things online. (go, not)
9.	your brother you two weeks ago? (visit)
10.	she usually a dress to school?

THE SIMPLE PAST & THE SIMPLE FUTURE

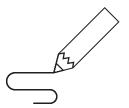
What did you do last weekend? What are you going to do next weekend? Get into pairs or small groups, and discuss your weekend plans. Use past and future verbs.



Exercise 5

THE SIMPLE PAST & THE SIMPLE FUTURE

Write two paragraphs about traveling. Write the first paragraph about a holiday you enjoyed (use past verbs). Write the second paragraph about a trip you are planning to take (use future verbs).



Grammar Practice Worksheets

Exercise 6

THE SIMPLE PRESENT & THE PRESENT PROGRESSIVE

Complete the story. Use the verbs provided to form sentences with the simple present or the present progressive tense.

Every Sunday my family	1. go	to the	zoo. My little sister _	2. love	the lions.
We	_ at the zoo ri	ght now, and it	4. be	_ a beautiful day.	
We5. watch	_ the big cat s	how. The zooke	eeper6. feed	the lions.	
Γhe lions always	7. get	excited at mea	altime! They usually _	8. fight	over the meat
and my sister9.	get SC	ared sometime	es. But today she	10. feel, not	afraid.
Today she	and _ e	12. clap	her hands.		
13. think	hat she	14. want	to bring a lion home	e as a pet.	
Now she	out to	the lions, "Here	, kitty, kitty!"		

THE SIMPLE PAST & THE PAST PROGRESSIVE

A. Matching

Work with a partner to make complete sentences. Take turns reading the completed sentences out loud. Do they all make sense?

d	1.	when my alarm clock rang	a)	I was daydreaming
	2.	when my car hit the tree	b)	I was waiting for her
	3.	when the phone rang	c)	I was taking a shower
	4.	when the teacher yelled at me	d)	I was sleeping
	5.	when my grandmother arrived at the airport	e)	I was driving
	6.	when it was time to leave the office	f)	I was still writing the report
 B. Writing Now write the complete sentences. Don't forget to add a comma when you begin your sentence with "when." 1. When my alarm clock rang, I was sleeping. / I was sleeping when my alarm clock rang. 				
2.				7
3				
4				
5				

Verb Tense Review 1Grammar Practice Worksheets

Exercise 8

THE SIMPLE FUTURE & THE FUTURE PROGRESSIVE

Work with a small group. Imagine that you are hosting a big party for your friend's birthday. Now imagine what you and your guests will be doing at various times during the party. Share ideas and complete the sentences below together.

Ex.	When the food is served, our guests will be starving.
1.	When our friend arrives,
2.	When it's time for presents,
3.	When the dancing starts,
4	
4.	When the music stops,
5	When the cake is served.

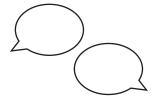
ALL TENSES

Rewrite the sentences by changing the verb tense. Change the time marker if necessary.

1.	He doesn't feel good right now. (past)
2.	The cat caught a bird. (future)
3.	My neighbor was waiting for the package to arrive. (present progressive)
4.	I watched TV for two hours last night. (past progressive)
5.	The students are going to take a test next week. (past)
6.	She is studying French nowadays. (future)
7.	They went to the park a week ago. (present progressive)
8.	I went swimming every day when I was a child. (present)
9.	Mary was playing the guitar when the phone rang. (future progressive)
10.	Our teacher told us to be quiet. (present progressive)

ALL TENSES

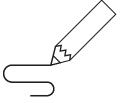
Get into pairs or small groups and discuss your goals and dreams. When you were a child, what dreams did you have for the future (job, family, etc.)? What ambitions do you have for the future? What steps are you taking now to accomplish your goals? Try to use all six verb tenses as often as you can.



Exercise 11

ALL TENSES

Write a short story about something that affected you in the past. It can be real or made-up. Describe the past event, and explain how it affects you nowadays. Write about how you think it will affect you in the future, and what steps you will take to overcome or learn from it. Try to use all six verb tenses at least once.





Grammar Practice Worksheets

Exercise 12

QUIZ

Complete the story. Use the verbs provided to form sentences with the appropriate verb tense.

l 1. love	_ to travel. When l was young	g,	_ to Paris.	
l3. remember	_ the day that l4. visit	the Eiffel Tower	r.	
We	the elevator to the top of	f the Eiffel Tower when i	t suddenly	6. break down
Everyone7. k	really scared, and	it took two hours for the	em to rescue us	5.
But that8. stop,	me from wanting to	go back to Paris. In fact	t, l9. pla	another trip
now. I10. go	back to Paris next sun	nmer. l11. be	so excited	l!
Last time I only	for one week	x, so this time I	fo	or three weeks. In my
mind, l14. shop	on the Avenue des C	hamps-Élysées already.	l15. have,	time to visit the
Louvre on my last trip	o, so this time I16. go	there for sure.		
Even though I	excited, some	times I dream that I	18. ride	to the top of the
Eiffel Tower when the	elevator19. break down	But then I 20. v	wake up	
and l21. realize	that it probably22.	again.		
	the days!			

Grammar Practice Worksheets

Answer Key

NOTE:

When the simple future tense is required, answers using the form *will* + *base verb* are listed below, but other future forms (*be going to + verb* or *be + -ing verb*) may be possible.

LESSON DESCRIPTION:

This review lesson offers exercises that combine two or more of the following tenses: the simple present, simple past, simple future, present progressive, past progressive, and future progressive. Students will also find handy tips about time markers so that they can recognize these tenses in context. Use this lesson as a review or quiz after studying the tenses separately.

LEVEL: Int

TIME: 2 hours

TAGS: simple present,

simple past, simple future, present progressive, past progressive, future progressive, negative forms, time markers, mixed tenses, verbs, verb tenses, simple tenses, verb tense review

Exercise 1

- 1. jumped
- 3. runs
- 5. sits
- 4. will leave
- 6. talked

Exercise 2

will sing

- won't go
- 3. didn't hit
- 5. didn't win
- doesn't study 4. don't wash
- 6. won't finish

Exercise 4

Answers will vary. You may choose to assign a group member to keep track of how many times each student uses the past and future forms.

Exercise 5

Answers will vary.

Exercise 3

- 1. bought
- 2. eats
- 3. is
- 4. won't arrive
- 5. will come

- 6. wasn't
- 7. Will, call
- 8. doesn't go
- 9. Did, visit
- 10. Does, wear

Exercise 6

- . goes
- 2. loves
 - oves
- 3. are
- 4. i
- are watching
- 6. is feeding
- 7. get
- 8. fight
- 9. gets
- 10. doesn't feel
- 11. is smiling
- 12. clapping
- 13. think
- 14. wants15. is calling

(continued on the next page...)



Grammar Practice Worksheets

Answer Key cont.

Exercise 7

A. MATCHING

1. d 2. e 3. c 4. a 5. b 6. f

B. WRITING

- When my alarm clock rang, I was sleeping. / I was sleeping when my alarm clock rang.
- When my car hit the tree, I was driving. / I was driving when my car hit the tree.
- When the phone rang, I was taking a shower. / I was taking a shower when the phone rang.
- When the teacher yelled at me, I was daydreaming. / I was daydreaming when the teacher yelled at me.
- 5. When my grandmother arrived at the airport, I was waiting for her. / I was waiting for my grandmother when she arrived at the airport.
- When it was time to leave the office, I was still
 writing the report. / I was still writing the report
 when it was time to leave the office.

Exercise 8

Answers will vary.

Exercise 9

Time markers may vary.

- I. He didn't feel good yesterday.
- 2. The cat will catch a bird.
- 3. My neighbor is waiting for the package to arrive.
- 4. I was watching TV for two hours last night.
- 5. The students took a test last week.
- 6. She will study French next month.
- 7. They are going to the park now.
- 8. I go swimming every day.
- 9. Mary will be playing the guitar when the phone rings.
- 10. Our teacher is telling us to be quiet.

Exercise 10

Answers will vary. You may choose to assign a group member to keep track of how many times each student uses each verb tense.

Exercise 11

Answers will vary.

(continued on the next page...)



Grammar Practice Worksheets

Answer Key cont.

Exercise 12

- 1. love
- 2. went
- 3. remember
- 4. visited / was visiting
- 5. were riding
- 6. broke down
- 7. was
- 8. doesn't stop / didn't stop
- 9. am planning
- 10. am going to go / am going / will go
- 11. am
- 12. went
- 13. am going to go / am going / will go

- 14. am shopping
- 15. didn't have
- 16. am going to go / am going / will go
- 17. feel
- 18. will be riding / am riding
- 19. breaks down
- 20. wake up
- 21. realize
- 22. won't happen / isn't going to happen
- 23. am counting down

SPELLING NOTE:

This lesson shows the American spelling of the words *Traveling* and *Neighbor*. Most other English-speaking countries spell these words this way: *Travelling* and *Neighbour*. Make it a challenge for your students to find these words in the lesson and see if they know the alternate spellings.

EDITOR'S NOTES:

This lesson should show you which tenses your students are still struggling with. Try the following sections for further practice:

- Grammar Practice Worksheets
 https://ellii.com/lessons/grammar-practice-worksheets
- Basic Grammar Sentences
 https://ellii.com/lessons/basic-grammar-sentences
- Grammar Stories
 https://ellii.com/lessons/grammar-stories

For answers requiring the simple future tense, *will + base verb* is listed, but other future forms may be possible (*be going to + verb*, *be + -ing verb*).